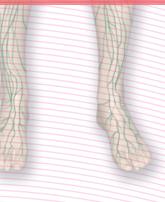




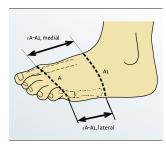
# lymphology measuring for custom-made flat-knit toe caps

effective September 1, 2017



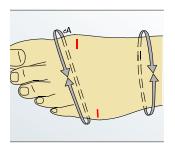
### Take the following measurements while patient is weight bearing.

#### Measuring point A-A1



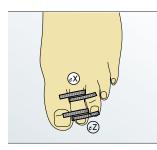
Length (ℓ) A Medial length: from base joint of big toe to start of arch. Length (ℓ) A1 Lateral length: From base joint of little toe to start of arch.

#### Measuring point A & A1



Circumference (c) A Measure straight across base joint of little toe and base joint of big toe. **Circumference** (*e*) **A1** Measure straight across middle of foot (final length).

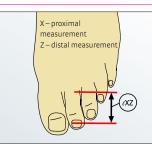
#### Measuring point toes 1-5



#### Circumference (c) X and Z

Generally measure dimensions X and Z to the millimeter and without tension. The X measurement should not be smaller than the Z measurement, and, where necessary, is adjusted to the Z measurement. Ok to add up to 5mm to cX measurement.

#### Measuring point Toes 1-5



#### Length (*l*XZ)

Shortest length from web X to desired length Z.

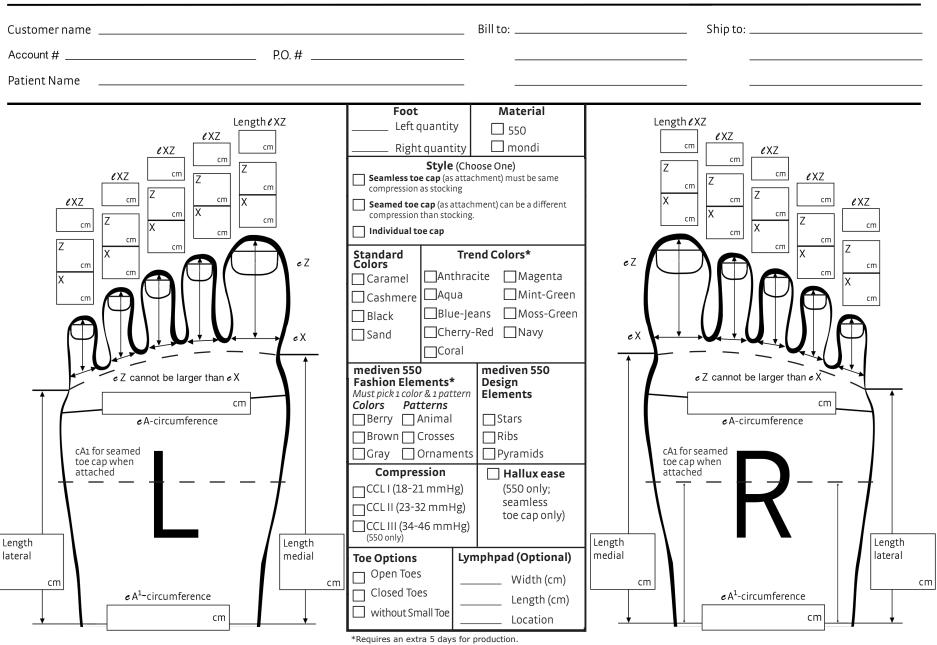
## **mediven**<sup>®</sup> Flat-knit Toecaps

### Fax order to 1-888-840-0939 • email customs@mediusa.com

<u>medi</u>

P0242 REV G

medi USA • 6481 Franz Warner Parkway • Whitsett, NC 27377 • Phone 1-800-633-6334



**medi USA** 6481 Franz Warner Parkway Whitsett, NC 27377 **mediusa.com** | phone 1.800.633.6334 | fax 1.888.570.4554